

# PowerFlow™ D08 Modular Stack Valves











### MODULAR STACK VALVES

#### PRODUCT OVERVIEW

#### **Modular Stack Valves**



#### **Features and Benefits**

- Reduces assembly time
- Eliminates plumbing for reduced system space and connections
- 3,000 PSI rated at full rated flow
- Matches D03, D05, and D08 mounting patterns

#### **Product Description**

Modular stack valves are designed to install between the valve and its mounting surface. This will eliminate plumbing connections and reduce space requirements. Continental Hydraulics has a full range including check, flow control, relief, reducing, sequencing, shuttle valves and counterbalance valves. Manufactured to NFPA and ANSI/ISO's standards.

Bodies are manufactured of aluminum (3000 PSI). Our bodies use industry common cavities. All cartridges are 100% tested functionally.

#### **Specifications**

- Flow: Up to 120 GPM
- Pressure: Up to 3,000 PSI
- Temperature: Up to 200° F.
- Buna Seals



#### Features & Benefits

- Precision machining to meet both NFPA and ANSI/ISO valve patterns
- · High flow option
- Pressures up to 3000 PSI
- Available off the shelf for shipping
- Manifolds reduce piping thus reducing possible leakage points
- Parallel, series or custom circuits

#### **Product Description**

Continental Hydraulics supply Subplates, manifolds and Custom Block designs to meet your requirements. Our Subplates, Manifolds and custom products are available to match a variety of cartridge valve manufacturer's cavities We also have a full line of adapter, transition, tapping and cover plates. Adapter plates mount to your existing equipment and allow newer; valve patterns to be mounted, saving plumbing time and expense.

Tapping plates allow installation of gauges without external plumbing. Our manifolds are manufactured for D02 through D10 NFPA patterns. Manifolds are available with one to sixteen stations.

#### **Specifications**

Manufactured from aluminum materials. Pressure rated to 3000 PSI. Ports available are NPTF, SAE, BSPP, ISO and BSPT

# TABLE OF CONTENTS



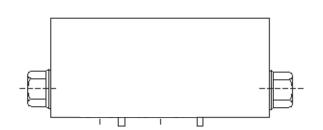
### MODULAR STACK VALVES: NFPA D08, CETOP 8 & NG25

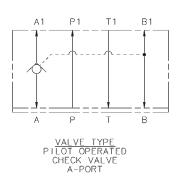
PAGE# Check Valves (Pilot-Operated)
C08MSV-PA, C08MSV-PB, C08MSV-PC (Pilot Operated) 2-3
Flow Control Valves
F08MSV-NIP
F08MSV-NOA, F08MSV-NOB, F08MSV-NOC 6-7
F08MSV-CIP
F08MSV-COA, F08MSV-COB, F08MSV-COC
Cross Port Relief Valve
P08MSV-XC
Pressure Reducing / Relieving Valves
P08MSV-PDRA, P08MSV-PDRB, P08MSV-PDRP14-15
Counterbalance Valve
P08MSV-CA, P08MSV-CB, P08MSV-CC
Pressure Compensator
P08MSV-RCC, P08MSV-BCC
<u>Accessories</u>
VALVE BOLT KITS

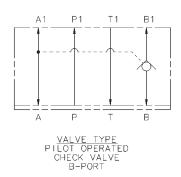


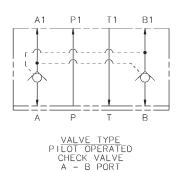
### C08MSV-PA / C08MSV-PB / C08MSV-PC

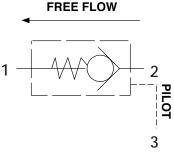
#### CHECK VALVE, PILOT OPERATED











#### DESCRIPTION

Utilizes a cartridge-type, guided poppet, hydraulic pilot operated check valve as a blocking or load-holding device for high pressure applications.

#### **OPERATIONS**

This valve allows free flow from the work port to the outlet port and blocks flow in the opposite direction. Free flow will be allowed from the outlet port to the work port when at least one-third of the load induced pressure is sensed in the opposite work port.

#### **FEATURES & BENEFITS**

- · Low friction seal on the pilot piston
- Separate heavy spring assures fast pilot piston return
- All external parts are zinc-plated for long life against elements
- All cartridges are 100% tested functionally
- Uses Sun T-19A cavity
- · Anodized aluminum

#### **SPECIFICATIONS**

Valve Bodies: 3000 PSI (207 Bar) =

Aluminum (2024-T4)

Flow: 120 GPM (424 L/M) nominal

Pilot Ratio: 3 to 1

Internal Leakage: 1 drop per minute maximum at

5000 PSI

Operating Temperature: Fluid temperature up to 200°F. will not appreciably affect valve performance, however, from a safety standpoint, temperatures above 130°F. are not recommended.

Operating Media: All general purpose hydraulic fluids such as MIL-H-5606, SAE #10, SAE #20, etc.

Filtration: 25 microns acceptable;

10 microns preferred

**Estimated Shipping** 

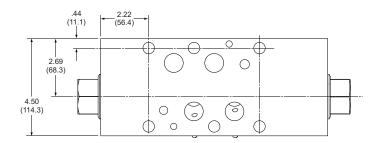
### C08MSV-PA / C08MSV-PB / C08MSV-PC

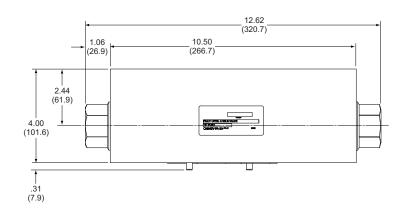


CHECK VALVE, PILOT OPERATED

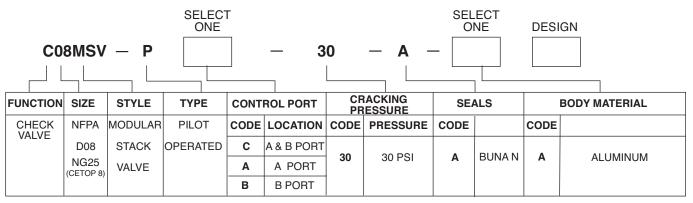
#### **DIMENSIONS**

#### C08MSV-PA / C08MSV-PB / C08MSV-PC





#### ORDERING INFORMATION



#### **Body Only Assembly:**

Code A. B. C Control Port: Aluminum (Part No.) — 552875K Includes O-rings & Locating Pin.



#### **General Information:**

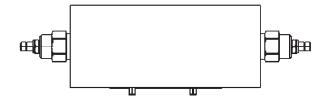
- Cartridge cavity is Sun T-19A with flow pattern set up for checked flow port 1 to port 2, with port 3 as the pilot signal.
- Cartridge # CKIB-XCN Buna N

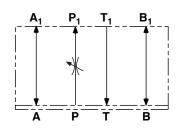
TYPICAL ORDERING CODE: CO8MSV-PC-30-AA



### F08MSV-NIP

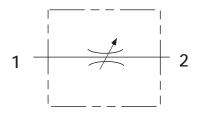
#### FLOW CONTROL VALVE, NON-COMPENSATED





VALVE TYPE

FLOW CONTROL VALVE P PORT



#### **DESCRIPTION**

Utilizes a screw-in cartridge type, adjustable poppet type, hydraulic flow control valve.

#### **OPERATIONS**

This valve increases its orifice value from fully closed to fully open with counter-clockwise rotation.

#### **FEATURES & BENEFITS**

- All external parts are zinc-plated for long life against elements
- All cartridges are 100% tested functionally
- Uses Sun T-18A cavity
- Industry common cavity
- Anodized aluminum

#### **SPECIFICATIONS**

Flow: 60 GPM (225 L/M) nominal

Internal Leakage: 5 drops per minute maximum

at 5000 PSI (350 Bar)

Valve Bodies: 3000 PSI (207 Bar) =

Aluminum (2024-T6)

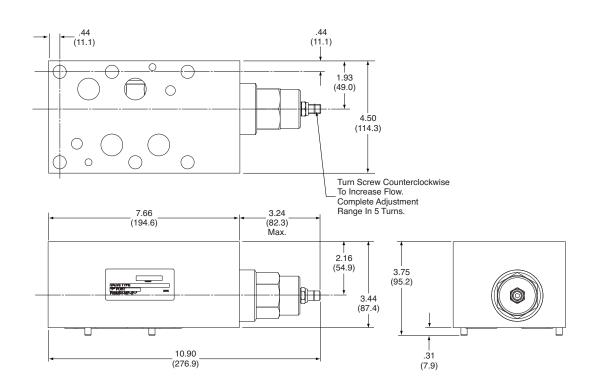
**Estimated Shipping** 

### F08MSV-NIP

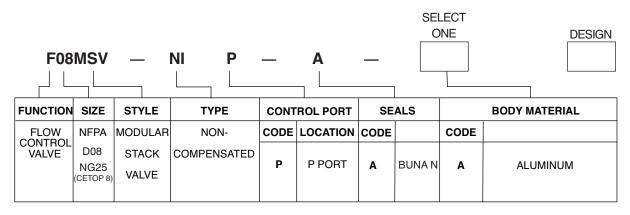


#### FLOW CONTROL VALVE, NON-COMENSATED

#### **DIMENSIONS**



#### **ORDERING INFORMATION**



#### **Body Only Assembly:**

Aluminum (Part No.) — 552802K Includes O-rings & Locating Pin.



#### **General Information:**

- Cartridge cavity is Sun T18A with port flow pattern set up for cartridge flowing port 1 to port 2.
- Cartridge #: NFFC-LGN Buna N

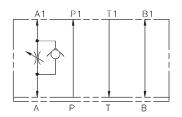
TYPICAL ORDERING CODE: F08MSV-NIP-AA



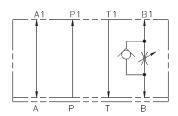
### F08MSV-NOA / F08MSV-NOB / F08MSV-NOC

#### FLOW CONTROL VALVE, NON-COMPENSATED WITH CHECK

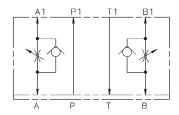




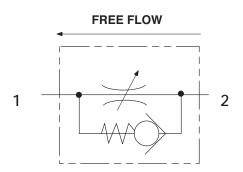
VALVE TYPE
FLOW CONTROL VALVE
WITH CHECK
METER-OUT
A PORT



VALVE TYPE
FLOW CONTROL VALVE
WITH CHECK
METER-OUT
B PORT



VALVE TYPE
FLOW CONTROL VALVE
WITH CHECK
METER-OUT
A - B PORT



#### **DESCRIPTION**

Utilizes a screw-in cartridge type, adjustable poppet type, hydraulic flow control valve with free reverse flow check.

#### **OPERATIONS**

This valve increases its orifice value from fully closed to fully open with counter-clockwise rotation.

#### **FEATURES & BENEFITS**

- All external parts are zinc-plated for long life against elements
- All cartridges are 100% tested functionally
- Uses Sun T-18A cavity
- · Anodized aluminum

#### **SPECIFICATIONS**

Flow: 60 GPM (225 L/M) nominal

Internal Leakage: 5 drops per minute maximum

at 5000 PSI (350 Bar)

Valve Bodies: 3000 PSI (207 Bar) =

Aluminum (2024-T4)

**Estimated Shipping** 

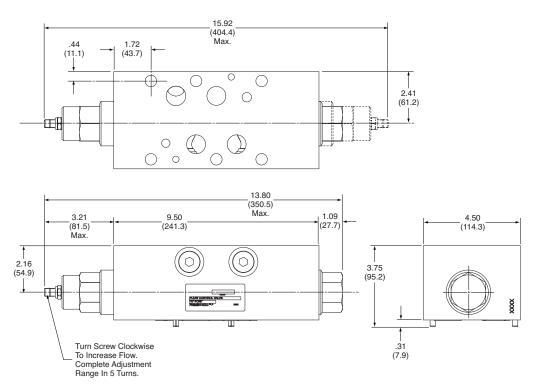
# F08MSV-NOA / F08MSV-NOB / F08MSV-NOC



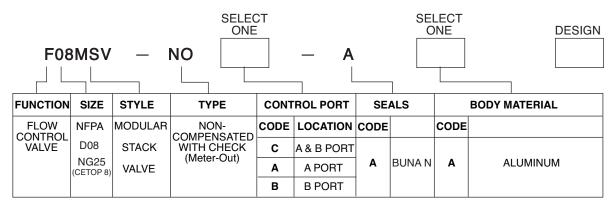
FLOW CONTROL VALVE, NON-COMENSATED WITH CHECK

#### DIMENSIONS

#### F08MSV-NOA / F08MSV-NOB / F08MSV-NOC



#### ORDERING INFORMATION



#### **Body Only Assembly**

Aluminum (Part No.) — 552927K

Includes O-rings & Locating Pin



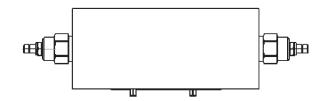
#### **General Information**

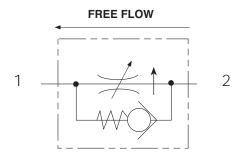
- Cartridge cavity is SUN T-18A with flow pattern metered from port 1 to part 2, free flow from port 2 to port 1
- Cartridge NCGB-LCN Buna N

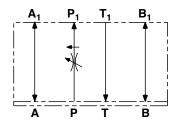
TYPICAL ORDERING CODE: F08MSV-N0C-AA

# F08MSV-CIP

#### FLOW CONTROL VALVE, PRESSURE COMPENSATED







VALVE TYPE

PRESSURE COMPENSATED FLOW CONTROL VALVE METER IN P PORT

#### **DESCRIPTION**

Utilizes a screw-in cartridge type, adjustable poppet type, hydraulic flow control valve.

#### **OPERATIONS**

This valve increases its orifice value from fully closed to fully open with counter-clockwise rotation.

#### **FEATURES & BENEFITS**

- All external parts are zinc-plated for long life against elements
- All cartridges are 100% tested functionally
- Uses Sun T-18A cavity
- · Anodized aluminum

#### **SPECIFICATIONS**

Flow: 50 GPM (190 L/M) nominal

Valve Bodies: 3000 PSI (207 Bar) =

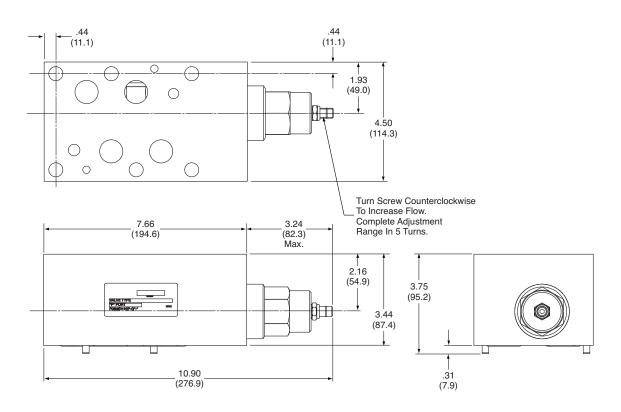
Aluminum (2024-T6)

**Estimated Shipping** 

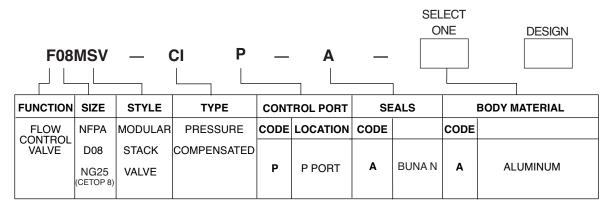


#### FLOW CONTROL VALVE, PRESSURE-COMENSATED

#### **DIMENSIONS**



#### ORDERING INFORMATION



#### **Body Only Assembly:**

Aluminum (Part No.) — 552802K

Includes O-rings & Locating Pin



#### **General Information:**


- Cartridge cavity is Sun T18A with port flow pattern set up for cartridge flowing port 1 to port 2.
- Cartridge FDFA-LAN Buna N

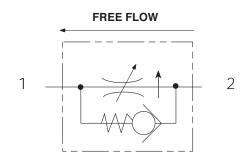
TYPICAL ORDERING CODE: F08MSV-CIP-AA

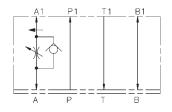


### F08MSV-COA / F08MSV-COB / F08MSV-COC

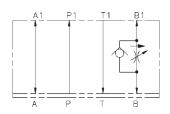
#### FLOW CONTROL VALVE, PRESSURE COMPENSATED WITH CHECK



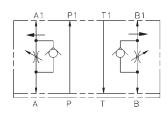




VALVE TYPE FLOW CONTROL VALVE WITH CHECK METER-OUT A PORT



VALVE TYPE FLOW CONTROL VALVE WITH CHECK METER-OUT B PORT



VALVE TYPE FLOW CONTROL VALVE WITH CHECK METER-OUT A - B PORT

#### **DESCRIPTION**

This is a pressure compensated, fully adjustable flow control valve with reverse flow check.

#### **OPERATION**

This valve maintains a constant flow rate regardless of system pressure or load changes. Reverse flow will open the check at 10 PSI.

#### **FEATURES & BENEFITS**

- Sharp edge orifice to minimize flow variation
- All external parts are zinc-plated for long life against elements
- Uses Sun T-18A cavity
- 10 PSI reverse free flow check cracking pressure
- Minimum 18 cu. in./min. leakage at shutoff
- All cartridges are 100% tested functionally
- · Anodized aluminum

#### **SPECIFICATIONS**

Flow: 50 GPM (190 L/M) nominal

Flow Accuracy: Less than  $\pm 5\%$  with a

minimum of 200 PSI pressure

differential

Valve Bodies: 3000 PSI (207 Bar) =

Aluminum (2024-T4)

**Estimated Shipping** 

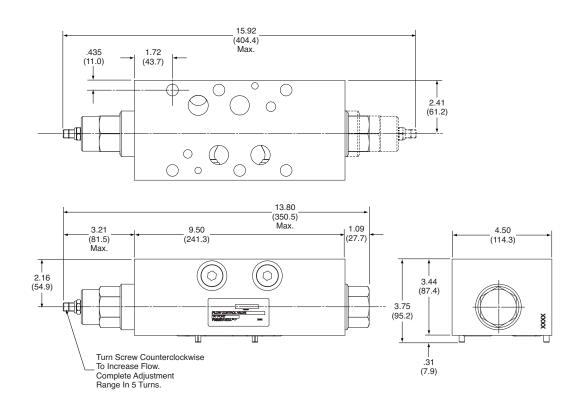
# F08MSV-COA / F08MSV-COB / F08MSV-COC



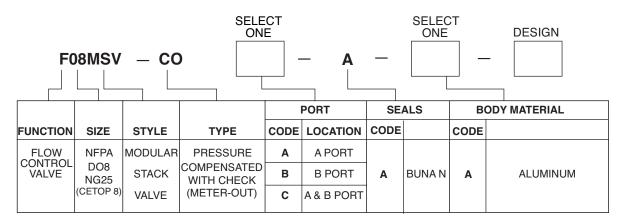
FLOW CONTROL VALVE, PRESSURE-COMENSATED WITH CHECK

#### DIMENSIONS

#### F08MSV-COA / F08MSV-COB / F08MSV-COC



#### ORDERING INFORMATION



#### **Body Only Assembly**

Aluminum (Part No.) — 552927K

Includes O-rings & Locating Pin



#### **General Information**

- Cartridge cavity is SUN T-18A with flow pattern metered from port 1 to port 2, free flow from port 2 to port 1
- Cartridge FDFA-LAN Buna N

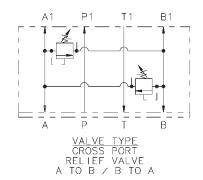
TYPICAL ORDERING CODE: F08MSV-COC-AA

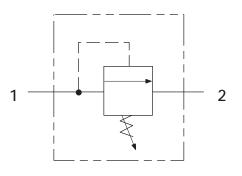


### P08MSV-XC

#### CROSS PORT RELIEF VALVE, PILOT OPERATED







#### **DESCRIPTION**

Utilizes a cartridge type, guided poppet, hydraulic operated check valve as a blocking or load-holding device for high pressure applications.

#### **OPERATIONS**

The valve allows free flow from the work port to the outlet port and blocks flow in the opposite direction. Free flow will be allowed from the outlet port to the work port when at least one-third of the load induced pressure is sensed in the opposing work port.

#### **FEATURES & BENEFITS**

- · Low friction seal on the pilot piston
- Separate heavy spring assures fast pilot piston return
- · All external parts are zinc-plated for long life against elements
- All cartridges are 100% tested functionally
- Uses Sun T-3A cavity
- Anodized aluminum

#### **SPECIFICATIONS**

Flow: 48 GPM (181 L/M) nominal

Valve Bodies: 3000 PSI (207 Bar) =

Aluminum (2024-T4)

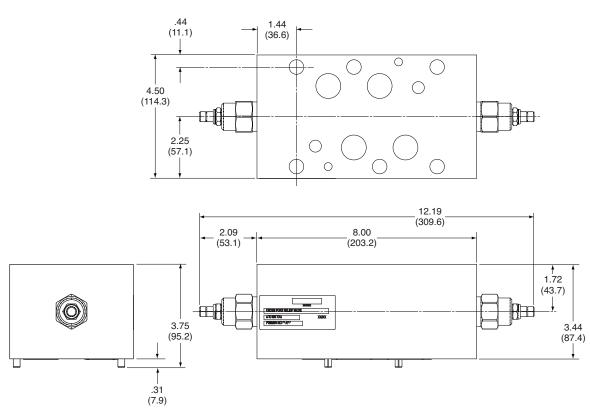
**Estimated Shipping** 

18 # Aluminum Weight:

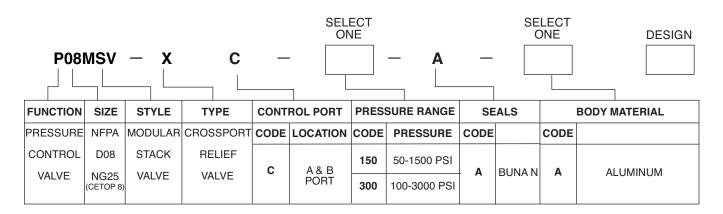


#### CROSS PORT RELIEF VALVE, PILOT OPERATED

#### **DIMENSIONS**



#### ORDERING INFORMATION



#### **Body Only Assembly:**

Aluminum (Part No.) — 1001206K Includes O-rings & Locating Pin.



#### **General Information:**

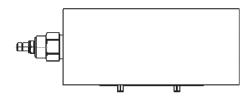
- Cartridge cavity is HydraForce C12-2 with flow pattern set up for cartridge flowing from port 1 to port 2.
- Cartridge # RPGE-LBN Buna N 150 RPGE-LAN Buna N 300

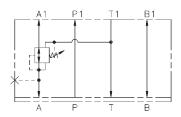
TYPICAL ORDERING CODE: P08MSV-XC-150-AA



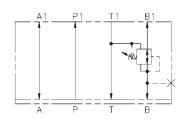
### P08MSV-PDRA / P08MSV-PDRB / P08MSV-PDRP

#### PRESSURE REDUCING / RELIEVING VALVE, PILOT OPERATED

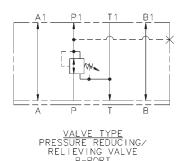


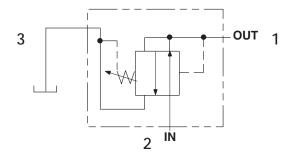


VALVE TYPE PRESSURE REDUCING/ RELIEVING VALVE A-PORT



VALVE TYPE PRESSURE REDUCING/ RELIEVING VALVE B-PORT





#### **DESCRIPTION**

This pilot operated hydraulic pressure reducing/ relieving valve acts as a pressure-regulating device for a secondary circuit. It features a sliding spool and screw-in cartridge.

#### **OPERATIONS**

This valve will allow flow from the inlet port to the controlled port until pressure in the controlled port exceeds the force of the spring bias. Then the spool will shift and restrict. This causes reduced pressure in the controlled port. The valve will maintain the same pressure as the force of the spring setting regardless of the pressure at the inlet port. In this mode, the valve will also relieve from the controlled port to the drain port, regulating pressure at the controlled port.

#### **FEATURES & BENEFITS**

- Low friction seal on the pilot piston
- Separate heavy spring assures fast pilot piston return
- All external parts are zinc-plated for long life against elements
- All cartridges are 100% tested functionally
- Uses Sun T-19A cavity
- · Anodized aluminum

#### **SPECIFICATIONS**

Flow: 120 GPM (424 L/M) nominal

Valve Bodies: 2500 PSI (175 Bar) =

Aluminum (20224-T4)

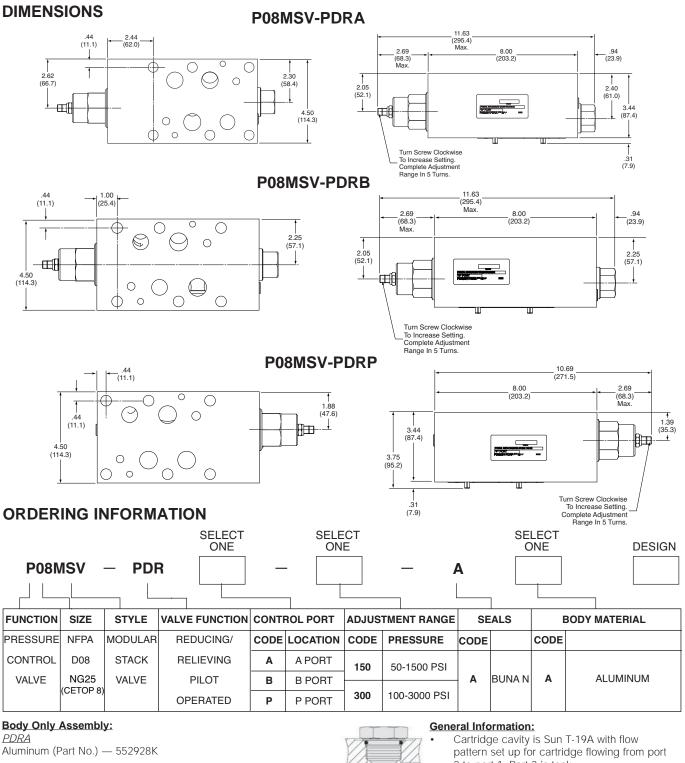
Gauge Post: #4 SAE Straight Thread

**Estimated Shipping** 

### P08MSV-PDRA / P08MSV-PDRB / P08MSV-PDRP



#### PRESSURE REDUCING / RELIEVING VALVE, PILOT OPERATED



<u>PDRB</u>

Aluminum (Part No.) -552929K

Aluminum (Part No.) — 552930K


- 2 to port 1. Port 3 is tank.
  - Cartridge # PPJB-LBN Buna N 150 PPJB-LAN Buna N 300

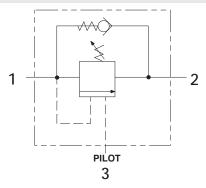
TYPICAL ORDERING CODE: P08MSV-PDRP-300-AA

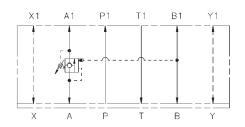


# P08MSV-CA / P08MSV-CB / P08MSV-CC

#### COUNTERBALANCE VALVE, PILOT OPERATED

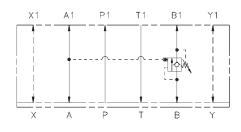






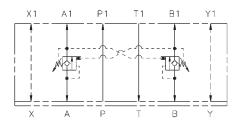
VALVE TYPE

COUNTERBALANCE VALVE
A PORT



VALVE TYPE

COUNTERBALANCE VALVE



VALVE TYPE

COUNTERBALANCE VALVE
A & B PORT

#### **DESCRIPTION**

Utilizes a cartridge type, guided poppet, hydraulic operated, pilot assisted, counterbalance valve as a blocking or load-holding device for high pressure applications.

#### **OPERATIONS**

The valve controls moving load and prevents it from running ahead of the pump and locking the load in any position. It also provides static overload and thermal expansion protection.

This valve is a modulating device that allows free flow from port 2 to port 1 and then blocks reverse flow until pilot pressure inversely proportional to the load pressure is sensed at port 3, modulating out flow from port 1 to port 2.

#### **FEATURES & BENEFITS**

- · Leakproof screw adjustment
- · Adjustment screw cannot be backed out of valve
- All external parts are zinc-plated for long life against elements
- All cartridges are 100% tested functionally
- Uses Sun T-19A cavity
- · Anodized aluminum
- Low hysteresis and reliable operation

#### **SPECIFICATIONS**

Flow: 120 GPM (424 L/M) nominal

Refer to performance chart

Pilot Ratio: 3 to 1

Internal Leakage: 5 drops per minute maximum

at 100 PSI below crack

pressure

Valve Bodies: 3000 PSI (207 Bar) =

Aluminum (2024-T4)

**Estimated Shipping** 

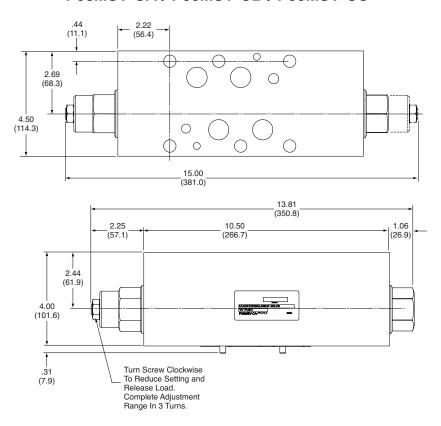
# P08MSV-CA / P08MSV-CB / P08MSV-CC



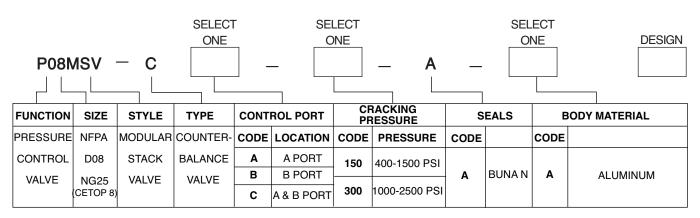
COUNTERBALANCE VALVE, PILOT OPERATED

#### **DIMENSIONS**

#### P08MSV-CA / P08MSV-CB / P08MSV-CC



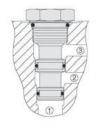
#### ORDERING INFORMATION



#### **Body Only Assembly:**

Aluminum (Part No.) — 552875K

Includes O-rings & Locating Pin.



#### **General Information:**

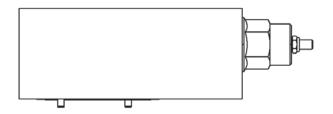
- Cartridge cavity is Sun T19A with flow pattern set up for cartridge flowing port 1 to port 2. Free flow from port 2 to port 1. Port 3 is pilot pressure.
- Cartridge # CBIA-LIN Buna N 150 CBIA-LHN Buna N 300

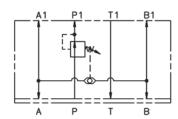
TYPICAL ORDERING CODE: P08MSV-CB-150-AA



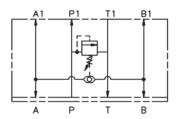
### P08MSV-RCC / P08MSV-BCC

#### PRESSURE COMPENSATOR





VALVE TYPE
PRESSURE COMPENSATOR
(RESTRICTIVE)



VALVE TYPE
PRESSURE COMPENSATOR
(BY-PASS)

#### **DESCRIPTION**

Utilizes a cartridge type pressure reducing or relief valve to create a constant pressure differential between the inlet and the outlet of an orifice or valve.

#### **OPERATIONS**

The valve controls the pressure drop by sensing the pressures in port A & B which is added to the spring setting causing the valve to open or close so it maintains a constant pressure drop. This will improve your system performance when widely changing loads are seen.

#### **FEATURES & BENEFITS**

- Low friction seal on the pilot piston
- All external parts are zinc-plated for long life
- All cartridges are 100% tested functionally
- Uses Sun T-19A cavity for cartridge
- Uses HydraForce VC04-B3 cavity for shuttle
- Anodized aluminum

#### **SPECIFICATIONS**

RCC 120 GPM Flow:

> (424 L/M) nominal BCC 80 GPM (302 L/M) nominal

Internal Leakage: 5 drops per minute

maximum at 5000 PSI (350

Bar)

Valve Bodies: 3000 PSI (207 Bar) =

Aluminum (2024-T4)

**Estimated Shipping** 

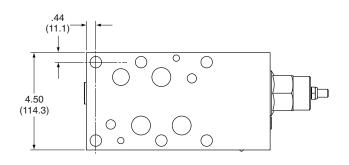
### P08MSV-RCC / P08MSV-BCC

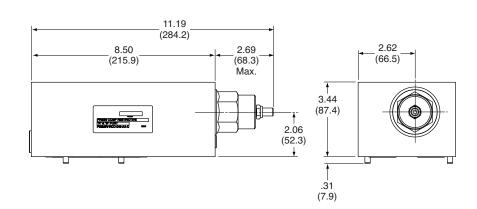


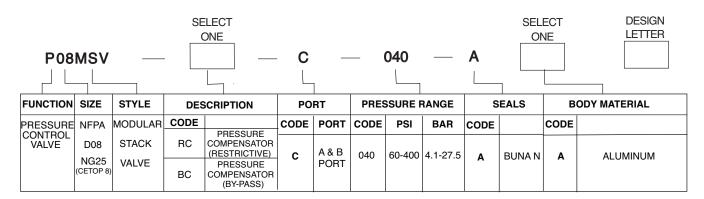
#### PRESSURE COMPENSATOR

#### **DIMENSIONS**

#### P08MSV-RCC / P08MSV-BCC





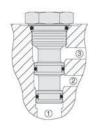


### **Body Only Assembly: Buna N**

Aluminum (Part No.) — 552987K

#### **BCC**

Aluminum (Part No.) — 552987K



#### **General Information**

Cartridge cavity is SUN T-19A with RCC flow pattern set up for cartridge flowing port 2 to port 1. Port 3 is A or B sensor. BCC flow pattern set up for cartridge flowing port 1 to port 2. Port 3 is A or B sensor.

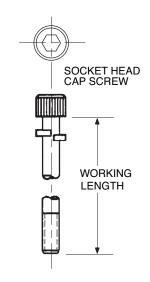
Cartridge # **RCC** PBJB-LQN Buna N **BCC** RSJC-LEN Buna N LS04-B30-0-N Shuttle Buna N

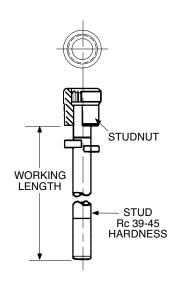
TYPICAL ORDERING CODE: P08MSV-RCC-040-AA

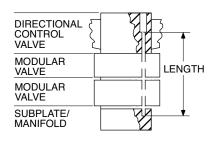



# VALVE BOLT KITS

MODULAR STACK VALVE	VALVE STACK(MM) INCH	ORDER CODE	TYPE	WORKING LENGTH (MM) INCH	WEIGHT lbs. (kg)
V5M / VD03M NFPA D03 CETOP 3 NG6	DIRECTIONAL VALVE ONLY	BD03-100	BOLT	(25.5) 1.00	(0.02) 0.05
	VALVE + (1)(40.0)MODULAR 1.57 STACK	BD03-250	BOLT	(63.8) 2.50	(0.04) 0.08
KIT: (4) 10-24NC FASTENERS (4) #10 LOCKWASHERS	VALVE + (1)(50.0)MODULAR 1.96 STACK	BD03-300	BOLT	(76.0) 3.00	(0.05) 0.13
	VALVE + (2)(40.0)MODULAR 1.57 STACK	BD03-4125	BOLT	(104.8) 4.125	(0.08) 0.18
	VALVE +(1) (40.0) +(1) (50.0) MODULAR 1.57 1.96	BD03-450	BOLT	(114.0) 4.50	(0.09) 0.20
	VALVE + (3)(40.0)MODULAR 1.57 STACK	BD03-575	BOLT	(146.0) 5.75	(0.10) 0.23
	VALVE+ (2) (40.0) MODULAR 1.57 STACK	BD03-460	STUD	(104.8) 4.125	(0.08) 0.18
	VALVE + (3) (40.0)MODULAR 1.57 STACK	BD03-616	STUD	(146.0) 5.75	(0.10) 0.23
V12M / VD0-5M NFPA D05 CETOP 5 NG10	DIRECTIONAL VALVE ONLY	BD05-175	BOLT	(44.6) 1.75	(0.05) 0.11
	VALVE + (1)(55.0)MODULAR 2.17 STACK	BD05-400	BOLT	(102.0) 4.00	(0.10) 0.24
KIT: (4) 1/4-20NC FASTENERS (4) 1/4" LOCKWASHERS	VALVE + (2)(55.0)MODULAR 2.17 STACK	BD05-6125	BOLT	(155.6) 6.125	(0.20) 0.44
	VALVE + (3)(55.0)MODULAR 2.17 STACK	BD05-825	BOLT	(209.6) 8.25	(0.25) 0.55
	VALVE + (2) (55.0) MODULAR 2.17 STACK	BD05-667	STUD	(155.6) 6.125	(0.20) 0.44
	VALVE + (3) (55.0)MODULAR 2.17 STACK	BD05-884	STUD	(209.6) 8.25	(0.25) 0.55
V50M / VD08M DVS50M NFPA D08 CETOP 8 NG25	DIRECTIONAL VALVE ONLY	BD08-275	BOLT	(70.1) 2.75	(0.57) 1.25
	VALVE + (1)(88.9)MODULAR 3.44 STACK	BD08-625	BOLT	(159.4) 6.25	(1.02) 2.25
(6) 1/2-13NC FASTENERS (6) 1/2" LOCKWASHERS	VALVE + (1)(101.6)MODULAR 4.00 STACK	BD08-675	BOLT	(172.1) 6.75	(1.08) 2.40
	VALVE + (2)(88.9)MODULAR 3.44 STACK	BD08-9625	BOLT	(244.5) 9.625	(1.70) 3.75
	VALVE +(1) (88.9)+(1)(101.6) MODULAR 3.44 4.00	BD08-1020	BOLT	(260.0) 10.25	(1.81) 4.00
	VALVE + (2)(101.6)MODULAR 4.0 STACK	BD08-1080	BOLT	(273.0) 10.75	(1.87) 4.13
	VALVE + (2) (88.9) MODULAR 3.44 STACK	BD08-1025	STUD	(244.5) 9.625	(1.70) 3.75
	VALVE +(1) (88.9) +(1)(101.6) MODULAR 3.44 4.00	BD08-1075	STUD	(260.0) 10.25	(1.81) 4.00
	VALVE +(2)(101.6)MODULAR 4.00 STACK	BD08-1125	STUD	(273.0) 10.75	(1.87) 4.13
V100M / VD10M NFPA D10 CETOP 10 KIT: (6) 3/4-10NC FASTENERS (6) 3/4" LOCKWASHERS	DIRECTIONAL VALVE ONLY	BD10-250	BOLT	(63.8) 2.50	(1.19) 2.63









### MODULAR STACK VALVES



#### ISO 9001:2000 CERTIFIED

# When reliability and durability count.... count on Continental Hydraulics!

Continental Hydraulics is a world leading hydraulic components manufacturer. Since 1955 we've been designing and manufacturing hydraulic equipment to withstand the most demanding applications. Continental Hydraulics is ISO 9001:2000 Certified.

#### Our Approach

Continental Hydraulics welcomes the opportunity to work with you to help design your hydraulic system from the ground up. Our Application specialists and our trained local support Distributors can advise you of the most efficient, cost-effective components available off the shelf, or work with you on custom designs to meet your needs.

#### **Product Characteristics**

Continental Hydraulic's products are designed to provide maximum overall value. Reliability, durability, and efficiency are designed in. Ease of maintenance, quiet operation and low operating costs are common design features.

# Product Lineup *Pumps*

- PVR Vane Pumps, rugged duty pumps for medium pressure applications
- PVX Vane Pumps, quiet pumps for higher pressure applications
- HPV Piston Pumps, efficient pumps for higher pressure applications

#### Valves

- D03/05/05A/05B/07/08/10
   Directional Control Valves, for a variety of applications.
- D03/05/05A/05B/07/08/10
   Proportional Control Valves offer more control options, from programmable On-board amplifiers to rail mount controllers.
- Modular Stack Valves for controlling flows and pressures in industrial and/or mobile applications
- Cartridge Valves for controlling flows and pressures in compact applications

#### **Power Units**

- Little Champ series for smaller and/ or economical applications
- JIC and L-Shape series for larger industrial applications

- Available from fractional horse power and 3 gallon tank size, to 100 horse power, 330 gallon tank, straight out of the catalog.
- Custom Designed and larger units to match your application, exactly

Continental Hydraulics manufactured components are covered by a 3 year warranty!

#### How can we help you?

Contact your Continental Hydraulics representative for solutions to your toughest hydraulics problems. Whether it's reducing your operating expenses, or increasing your production capability, you can count on Continental Hydraulics!







